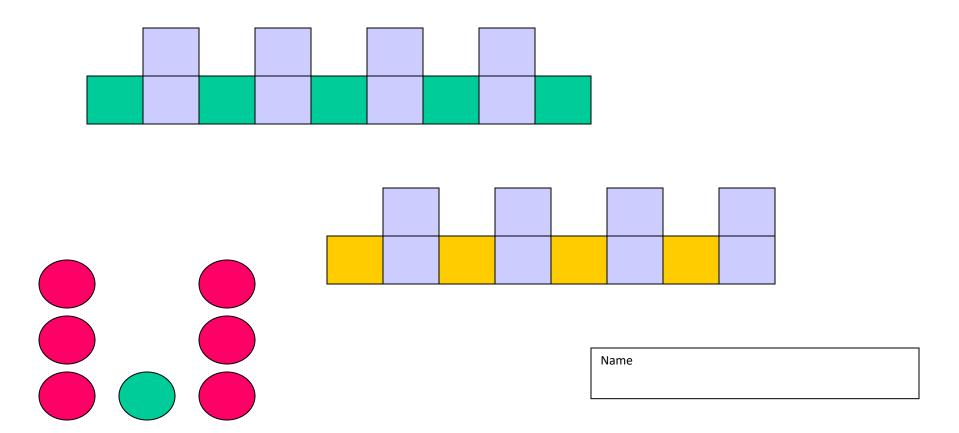
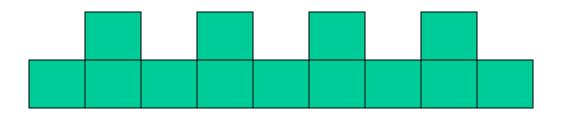
Pattern Grid Book





Name			

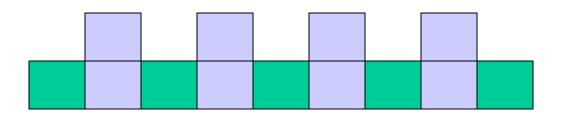
Build a pattern like this in the box below.



Write in the number of cubes you used in each tower.

Name

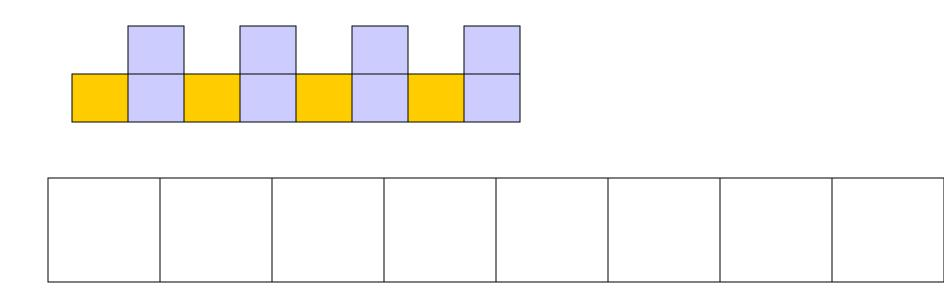
Build a pattern like this in the box below.



Write in the number of cubes you used in each tower.



Build a pattern like this in the box below.



Write in the number of cubes you used in each tower.



Name Build a pattern like this in the box below. Write in the number of counters you used in each line.



Build your own patterns in the boxes below.										
Write in the number of counters or cubes you used in each line.										
	<u> </u>	Г				<u> </u>	Г			
								_	micoo 🛇	



Name			

Make your own pattern below.

Write the numbers in the bottom row.



Draw your own patterns in the boxes below.							Name	Name			
	Write ir	n the num	ber of cou	nters or c	ubes you (used in ea	ch line.				
	aumicae 🌣										



Put in **stickers** to make your own patterns in the boxes below. Name Write in the number of counters or cubes you used in each line.



Vrite in the	enumbe	r or cou	nters of	cupes	you use	u m eac	in line.	
lame								

Put in counters				Name		
or cubes in the boxes below.			L			
Write in the number of counters or						
cubes you used in each line.						
numicon 🍣						
▼ ⊎	i					

Draw your own pattern below using crayon or felt markers.

Write the pattern in the row below.

