Build Numicon patterns Match Numicon patterns










- 1. Spin
- 2. Match the picture to the shape

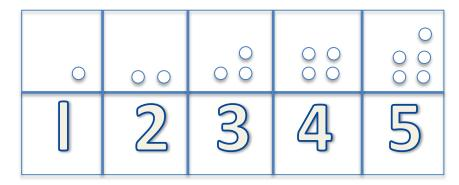





1. Match the pegs to the shape

2. Find the number card





- 1. Choose these shapes
- 2. Make balls of dough
- 3. Make numerals
- 4. Match them

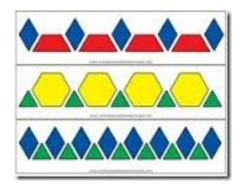


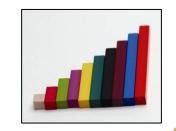
 I
 Z
 3
 4
 5

 6
 7
 8
 9
 10

- 1. Put the shapes in order
- 2. Match the numerals











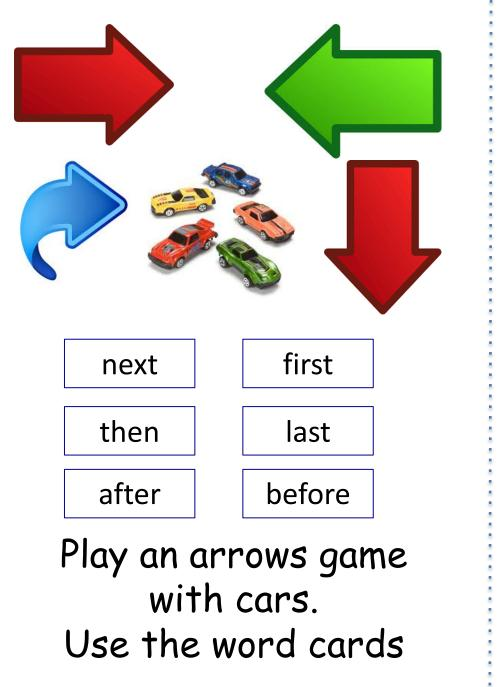
Make patterns like these

Make patterns with the rods




Put the numbers in order

Play SWAP with the shapes and numerals



		-	
Make Numicon patterns with toys			




Count with Lego











Find the shapes in the Feely Bag and match the numbers















Close your eyes.

Picture the shape in your mind!

Play What's Missing!

SF1, GS: 5





Match the shape to the number from the Feely Bag

Make patterns with blocks